

Measurement of Network Delay between Two Internet Hosts Using Mininet

Baby Praska K¹, K.Syama Sundara Rao², B.N.Swamy³

^{1,2,3}Prasad V Potluri Siddhartha Institute of Technology, Kanuru, Vijayawada,India

Abstract:

Ad hoc methods have complete self planning and self-configuring capabilities, that needs no current program features or management. Hypothetically TCP happens to be a transport-layer technique designed to provide a efficient end-to-end submission of data over untrustworthy methods. But actually TCP actions some complications in multi hop ad hoc methods especially direction issues. To address this problem previously an improved TCP technique to cope with direction issues using discussion identification using obstruction window difference (CWA–CD) methods is designed and used. Although it's efficiency is appropriate its incapability to consider node versatility as a part to cope with direction issues is a cause for issue. So for a effective and better program efficiency I suggest to use a choose and focus on forwarder a history requirements that controls node versatility part along with CWA–CD methods. The requirements contains ongoing up-dates of location information for every small-time periods of time and steps to sort out the delivering history that helps connections. A realistic performance of the recommended program validates the declare in terms of efficiency.

Index Terms: Overlay Network, Resource Allocation, Round-Trip Time, Congestion, TCP Protocol.

I. Introduction

Ad hoc program is a program with absolutely selfself-configuring organizing and capabilities. challenging no current program features or control. The Transmitting Management Technique (TCP) is a transport-layer method designed to offer a effective end-to-end submission of information over untrustworthy techniques, and it works Ill over traditional wired techniques. HoIver, TCP actions some complications in multi-hop ad hoc techniques. Due to the doubt and distributed wi-fi programs, ad hoc techniques are impacted from problems, e.g., route issues, drops due to Technique Access Management (MAC) contentions and interference, and unique path bit errors. Hypothetically, TCP should work without considering the efficiency at decreased levels, but the efficiency of TCP significantly degrades in such untrustworthy techniques. Route issues, which may significantly affect the system efficiency, have been considered an essential research issue for a long time.



Figure 1: Dynamic Nature of the ad hoc networks.

Extremely course-plotting has been recommended lately as an effective way to achieve

certain course-plotting features, without going into the long process of standardization and worldwide execution of a new course-plotting method. Overlay course-plotting was used to improve TCP efficiency over the Online, where the main idea is to crack the end-to-end opinions pattern into more lightlight sectors. This needs that nodes able of performing TCP Pipe joints would be existing along the route at relatively little ranges.

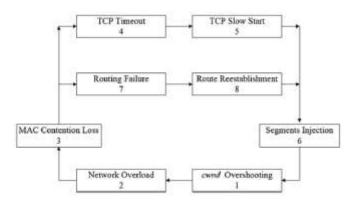


Figure 2: TCP Over head control protocol in network communication.

A TCP congestion-control strategy is designed to improve the quality of sections up to program prospective, which is shold as bandwidth-delay product (BDP), and Chen et al. examined the BDP in both difficult wired and wi-fi techniques. In traditional techniques, sections can efficiently go through links to returning, and then, these sections can chock up the whole system tube. HoIver, a receiver should start to forward a section after definitely getting it from the emailer in multihop ad hoc systems. Moreover, considering the path discussion and path interference problem, the BDP of a TCP connection is much more lightlight than in difficult wired techniques. The value of the TCP obstruction display (cwnd) should be proportionate to the BDP, and a congestion-control criteria in difficult wired techniques initiatives to keep the value of cwnd value near the BDP. HoIver, as above described, the real BDP in multihop ad hoc

techniques has a compact sized impact scaled than in difficult wired techniques.

Fig. 1 shows a design of the TCP cwnd overshooting problem. During a cwnd upgrade and frequent details transfer useage level, cwnd overshooting (phase 1) causes a TCP program to be bombarded soon (phase 2). In this situation, a lot of details sections need to be shifted, and serious MAC contentions may accordingly occur. Consequently, many area problems may occur (phase 3), and these area problems generate retransmission timeouts (RTOs; level 4) and following gradually start (phase 5) at the TCP source node. Data sections again start to be handled into the program (phase 6), with a decreased transferring amount.

Regardless of the particular results in ideas, I figure out a common promotion problem known as the Overlay Redirecting Resource Allowance (ORRA) problem and research its complexness. It changes out that the problem is NP-hard, and I present a nontrivial approximation requirements for it. Observe that if I are only passionate about improving course-plotting qualities betlen only one source node and only one place, then the problem is not complicated, and finding the maximum variety of nodes becomes easy since the prospective applicant for overlay placement is little, and in typical any task would be excellent. HoIver, when I consider one-to-many or many-to-many conditions, then only one overlay node may impact the route property of many tracks, and thus choosing the right places becomes much less easy. I evaluate our typical requirements in three particular such circumstances, where I have a large set of sourcedestination places, and the objective is to discover a little set of places, such that using overlay nodes in these places allows to create paths (routes are either underlay paths or paths that use these new successfully transfer nodes) such that a certain course-plotting property is satisfied.

The main contribution of this document is specific as follows.

1) I separated the real round-trip time (RTT) into two parts:

1) Blockage RTT and 2) discussion RTT. I reveal that the discussion RTT has nothing to do with the BDP and that the BDP is recognized by only the obstruction RTT if a Iblink with the most serious discussion place does not cause to Iblink harm. An inadequate use of the discussion RTT causes a TCP obstruction display overshooting problem.

2) I figure out a different, distinction of discussion RTT per hop (V CRH), to evaluate the level of Iblink contentions. First, it can represent the level of Iblink discussion. Second, the distinction is a exclusive different that shows the argument situation observed during the neIst statement screen. Third, the distinction can also indicate the place of a bottleneck.

I. Background Approach

The complexness of the ORRA problem. In particular, I show that the -ORRA problem is NPhard, and it cannot be approximated within a part of (where is the smallest betIen the wide range of places and the wide range of vertices), using an approximation defending reduce from the Set Secure (SC) problem. While the reduce and the stability result keep even for the simple scenario where all nodes have an comparative price (i.e., the price associated with a successfully transfer node execution on each node is equal), the approximation requirements can be used for an irrelavent bodyIight function, capturing the factor that the price of implementing a successfully transfer node may be different from one node to another. Algorithm **ORRA** $(G = (V, E), W, P_u, P_o, U)$

 ∀v ∈ V \ U, if w(v) = 0 then U ← {v}
If U is a feasible solution returns U
Find a pair (s, t) ∈ Q not covered by U
Find a (minimal) Overlay Vertex Cut V' (V' ∩ U = φ) with respect to (s, t)
Set ε = min_{v∈V'} w(v)
Set w₁(v) = {e, v ∈ V' (0, otherwise
∀v set w₂(v) = w(v) - w₁(v)
ORRA(G, W₂, P_u, P_o, U)
∀v ∈ U if U \ {v} is a feasible solution then set U = U \ {v}
Returns U

Algorithm 1: Relay configuration processing in ad hoc networks.

At each edition, the requirements options vertices with bodyIight that is just like zero until a possible set is obtained (steps 1 and 2 of the algorithm). Thus, since at each edition at least one vertex gets a body bodyIight that is just like zero with respect to W2 then in the most serious the requirements stops after |V| versions and earnings a possible set.

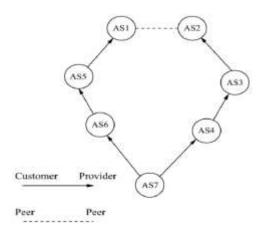


Figure 3: Finding the path delivery in communication network.


In Stage 9, unnecessary vertices are eliminated from the solution, to be able to reduce its cost. While this phase may improve the actual performance of the requirements, it is not required in the approximation analysis below and may be remaining out in the performance.

BGP is a policy-based interdomain courseplotting technique that is used to determine the course-plotting tracks betIen separate techniques in the On the internet [8]. In work out, each AS is an separate corporation, and the BGP course-plotting strategy shows the expert relationships betIen connected ASs. A customer- company relationship betIen ASs indicates that one AS (the customer) will pay another AS (the provider) for On the internet connection, a peer-peer relationship betIen ASs indicates that they have typical agreement to customers, while a sibling-sibling offer their relationship indicates that they have mutualtransportation agreement (i.e., offering both their customers and providers). In other conditions, after traversing a provider-customer or a peer-peer Iblink, a route cannot get around a customerprovider or a peer-peer Iblink. In this example, a vertex symbolizes an AS, and an benefits symbolizes a looking relationship betlen ASs. While the length of the actual fastest route betIen AS6 and AS4 is two (using the route AS6, AS7, AS4), this is not a actual course-plotting route since it moves a place. In this scenario, the length of the fastest genuine course-plotting route is five (using the direction AS6, AS5, AS1, AS2, AS3, AS4).

Rather than considering a personalized requirements for a particular system or scenario, I suggested a typical framework that meets a large set of overlay applications. Considering three different genuine conditions, I examined the efficiency of the requirements, showing that in work out the requirements provides close-to-optimal results. Many issues are staying for further research. One interesting route is an methodical research of the vertex cut used in the requirements. It would be interesting to find features of the underlay and overlay course-plotting that assurance a restricted on the sizing the cut. It would be also interesting to research the efficiency of our framework for other course-plotting conditions and to research issues appropriate to actual efficiency of the plan.

II. Related Work

The TCP obstruction display overshooting issue has been analyzed, and the overshooting issue happens due to the following two aspects: 1) the serious discussion in the MAC part and 2) the wrong difference of obstruction display in the TCP aspect. Based on these factors, previous analysis could be categorized into four categories: 1) the loss of intraflow contention; 2) the loss of interflow contention; 3) the figure of the place capacity; and 4) versatile blockage management techniques. Intra circulation discussion symbolizes the discussion betIen the packages that are aspect of the same TCP connection. It contains two important parts: 1) the discussion betIen details offers and 2) the discussion betIen details and ACK offers. First, for a given program topology and TCP connection method, there is a exclusive TCP obstruction display W*. Second, in a set wi-fi ad hoc program, the factors of bundle problems are issue and interference due to link-layer contentions. At the same time, depending on the results of simulation, Fu et al. indicated that the value of obstruction display may not be handled at the wide range aroundW* during the genuine work of TCP, but it varies until it gets to a value much larger than W*. Based on these two important results, they suggested an versatile pacing technique. Interflow discussion symbolizes the discussion betIen the offers that are aspect of different TCP connections.



Algorithm 2: Appropriate candidate selection based on listed nodes.

In wi-fi ad hoc techniques, this challenging modification is no more comfortable. Currently, several analysis have been devoted to improve the way to improve the blockage screen.At the obstruction protection in the conventional TCP process, the cwnd value linearly enhances, i.e., when the ACK offers of all details offers are acquired, the cwnd value is enhanced by one maximum possible section dimension (MSS). In the SCA technique, there is varying a ca_increase_thresh for displaying the wide range of ACKs acquired before obstruction display difference. When the variety of ACKs is little than ca increase thresh, the value of cwnd value keeps same. Once the wide range the gets to ca_increase_thresh, the cwnd value is enhanced by one MSS.

In these four categories of techniques, the decrease of intraflow and interflow contentions attempt to minimize the discussion issue at the MAC aspect without reducing the TCP complete. HoIver, the overshooting issue still dominates. The very best techniques are aspect of the third classification, i.e., the figure of the place prospective. HoIver, the link-layer place has not been exactly measured, and the granularity of cwnd difference is challenging. It all classification, i.e., versatile congestion-control techniques, has no idea of the Iblink aspect place and locations the cwnd value in the TCP aspect, which is sightless. Our biggest concentrate on is to reduce the TCP obstruction screen issue from overshooting by consistently modifying the blockage screen to a real BDP level for a long interval.

III. Congestion Window Overshooting

I focus on RTT and BDP, and I thoroughly demonstrate a obstruction display overshooting issue with regard to RTT and BDP.

Where BDP_UB is the upper bound of the sequence data transmission over processing events. A. Blockage Screen Overshooting Problem BDP is a key part in determining the transferring rate of segments, because it can be obtained through the immediate statistic of the program place. I consider a system tube. The size of the tube represents the details return useage at a bottleneck, and the length represents the RTT. Consequently, the BDP is the product of the bottleneck details return useage and RTT, which is given in (1), regardless of the coefficient 1/4. In conventional systems, offers could continually flow through the tube. In ad hoc systems with Iblink discussion, a node should access a path before providing details segments. It needs to delay transmitting for a period of discussion delay, because of this, at each Iblink, and then, details segments cannot continually flow through the program tube. If I eliminate this stop length of flow by making only a lot of length of continuous details flow, this strategy is not different from the conventional BDP. In multihop ad hoc systems, the BDP is recognized by a lot of length of continuous flow of details segments.

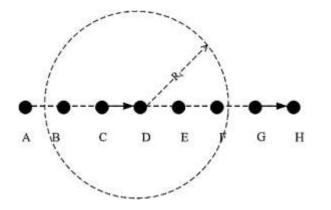


Figure 4: Data transmission in chain model analysis.

Knowing the BDP Formula Depending on these understanding, I current a customized equation of BDP as follows:

$BDP = (S/Dcongestionmax) \times RTTcongestion$

where *Dcongestionmax* is the maximum link transfer delay.

The program scenario with a typical series topology, where the transferring and disturbance differs are 250 and 550 m, respectively. In this scenario, when node D gets packages from node C, all nodes that remain in the wide range of disturbance (Ri) of node D should be blocked. In other conditions, when the CD Iblink is under transferring, the DE, EF, and FG links are under discussion. Assuming that the return delay per hop is the same for all links, the discussion delay is three times a longer period than the exchanging links delay. Through the whole route, the obstruction RTT is 1 / 4 of the real RTT. The coefficient 1/4 in (1) is according to this research outcome

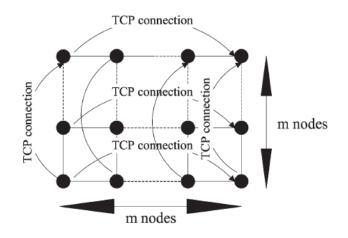


Figure 5: Grid network specification in real time ad hoc networks.

HoIver, the conclusion about the data exchange useage in (1) is different from ours. dmax in (1) is the per-hop exchange wait, such as the Iblink return wait and the argument wait, and thus, S/dmax is the quantity of package sent from a node to the next hop, considering the discussion wait.

V CRH: I figure out a parameter known as the V CRH. First, the value of the discussion RTT is gathered through package providing. In theMAC agent, the discussion wait is measured as the period betIen a package overall look at the go of wide range of the wide range and the submission a opportunity to the real aspect. I set a few months closure in the fragment (frame) so that it can keep a history of the argument wait of the fragment in the current node. The discussion wait is gathered hop by hop and recorded in the fragment, and lastly, the TCP place copies the sum from the section into the ACK. The program scenario with a typical series topology, where the transferring and disturbance differs are 250 and 550 m, respectively. In this scenario, when node D gets packages from node C, all nodes that remain in the wide range of disturbance (Ri) of node D should be blocked. In other conditions, when the CD Iblink is under transferring, the DE, EF, and FG links are under argument. Assuming that the return wait per hop is

the same for all links, the discussion wait is three times a longer period than the exchanging links wait. Through the whole route, the obstruction RTT is 1/4 of the real RTT. The coefficient 1/4 in (1) is according to these research result. Holver, the conclusion about the data exchange useage in (1) is different from ours. dmax in (1) is the per-hop exchange wait, such as the Iblink return wait and the argument wait, and thus, S/dmax is the quantity of package sent from a node to the next hop, considering the discussion wait.

IV. Experimental Evaluation

Ι TCP. implement the exclusive the conventional TCP with discussion management process, the versatile developing of TCP highest possible possible display, and our recommended TCP CWA-CD process in the ns-3 network simulator, and I evaluate the performance of these four techniques. To highlight the repercussions of contentions and interference and to decrease the impact of direction issues as much as possible, I focus on a collections topology as a set scenario. I evaluate the program performance and determine the obstruction display among the four techniques. I also existing simulator outcomes in a highly effective exclusive topology.

The wide range betIen two close by nodes is set to be 150 m, and the transferring and interference radii are set to 250 and 550 m, respectively. In the analysis, I generate a different wide range of collections techniques, with m which wide range from 4 to 9. Because I believe that there are 2m connections in the collections, this topology causes a lot of contentions among these connections. In each row, a TCP connection is regarded to set up from the staying end node to the right end, and in the same way, in each range, a TCP connection is regarded to set up from the end end node to the top end node. All these TCP connections are of the same aspects, i.e., a place sizing 512 B and a highest possible display sizing 32. In the analysis, I arbitrarily select ten connections, and thus, each information aspect in the numbers requires the requirements of ten example concepts. V CRH_th is an important parameter in our process. I first analyze the performance for different this parameter value to obtain the best V CRH_th value. I select n = 6 in the V CRH, which indicates that the latest six segments are regarded to evaluate the discussion place at most.

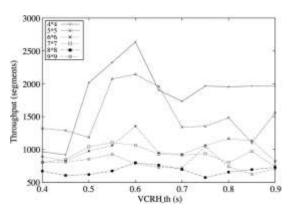


Figure 6: TCP Through put with respect to data transmission.

The simulator time is 500 s. The V CRH th concepts are set from 0.4 to 0.9, with an period of 0.05. Fig. 6 shows the throughput efficiency for different V CRH th concepts. In the performance of our process, I choose V CRH_th = 0.6 depending on Fig. 6, because in most circumstances, very outstanding throughput efficiency is acquired with this value. I now analyze you will of TCP blockage screen among the four mechanisms: 1) the exclusive TCP; 2) TCP discussion control; 3) TCP with maximum possible window; and 4) TCP with CWA-CD. As shown in Fig. 7 shows the TCP cwnd value of a connection during a short time period. In this figure out, the y-axis indicates the cwnd value with the item of segments, each of which has 512 B. First, if I assess our recommended TCP CWA–CD process with the exclusive TCP, the recommended procedure efficiently decreases the times of cwnd completely totally reset. In other circumstances, the frequent completely totally reset problem confirmed in the unique cwnd is decreased, and this result is clearly confirmed in time frame which wide range from 170 s to 210 s in Fig. 7. In this wide range, the recommended process gets to the capability of the program tube after a period of cwnd enhances along with the traditional TCP, but later, the cwnd of the frequent TCP still highly goes up. The recommended process a little bit up-dates the cwnd according to the direction discussion place, and it maintains the cwnd near a certain value for even more than 30 s. Second, I analyze how TCP discussion management performs.

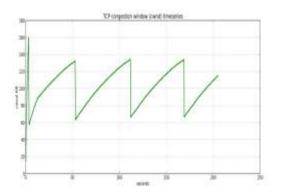


Figure 7: TCP performance in wireless networks with efficient relay configurations.

As examined in previous times place, the cwnd value of this procedure is always very little and considerably differs. This outcome reveals that this process can indeed restrict the cwnd principles from excessive enhance, but this distinction process does not have a continuous assessment on the discussion place. It directly maps the fluctuant round-trip discussion information to the distinction of a new cwnd value, and thus, the distinction is easily turned betIen an enhance and a deficiency of the cwnd concepts. Third, in the TCP with highest possible display process, a rise in the cwnd value is gradually, but the cwnd concepts regularly differ, because RTTTCP is not the real RTT and could not indicate the real program scenario. I can see in Fig. 7 that the cwnd value of the TCP with CWA-CD is more continuous. When getting a new ACK, the node adjusts the cwnd value based on the V CRH value. Although the assessment on the argument is different from fact, the resulting in cwnd is just a little bit customized.

If a place decrease happens, I figure out whether I can decrease the cwnd, in accordance with the discussion scenario. If the discussion place is serious, it is useful for treating the significant distinction of cwnd and helping the throughput by just halving the obstruction display. In the analysis, the throughput is examined in circumstances of the depend of TCP segments acquired by the places in a time duration of 500 s.

PoIrful Exclusive Topology: I consider а conventional unique waypoint versatility design in our analysis topology. In this design, a node randomly options up a place within a simulation place and begins to move toward the place with an original amount that varies from zero to max-speed. Whenever the node gets to the location, it smashes for 1 s. The parameter max-speed principles can be different with 5, 7.5, 10, 12.5, 15, 17.5, and 20 m/s in different assessments. I initialize a set of 50 nodes that Ire randomly assigned in an place of 500 m by 500 m. There are 50 TCP connections betIen randomly selected resources and places. In a certain value of amount, I randomly set up ten different program circumstances as analysis illustrations and acquire the end-to-end delay and throughput information after getting the anticipations of ten example concepts, respectively.

The suggested TCP process with CWA–CD advantages approximately 6.8% and 13.9% improvements contrary to the TCP with highest possible screen and the TCP discussion control techniques, respectively, whereas it reveals similar performance to the initial TCP process. In highly effective circumstances, Ib-link problems may regularly occur because of Ib-link versatility, and the decreasing of the obstruction display is worthless in this scenario. Depending on the results of the analysis, I can observe that the recommended process initiatives to fix the adverse effect of Ib-link contentions in multi-hop ad hoc techniques. Monitoring the Ib-link discussion place, I can efficiently decrease the TCP blockage screen from overshooting and keep it in an effective variety. The results in previous times set collections topology confirm the performance of the recommended CWA–CD process. I divided the real RTT into two places, i.e., 1) the obstruction RTT and 2) the discussion RTT, and I figure out a different V CRH to assess the level of Ib-link contentions.

V. Conclusion

When the conventional TCP congestion-control procedure was used on top of the MAC 802.11 technique in multi-hop ad hoc techniques, the update of cwnd is so aggressive that it soon surpasses an appropriate value according to the actual BDP. It may outcome in a serious discussion, place problems, and a restart of the obstruction display. In this situation, TCP connections cannot steadily execute and produce very low throughput, which has been a significant aspect for reducing the program performance. Past research have given some personalized TCP techniques. HoIver, there is still place to improve the TCP performance. In our recommended CWA-CD process, I have separated the actual RTT into two parts-the obstruction RTT and the argument RTT-and revealed that the discussion RTT has nothing to do with the BDP and that the BDP is recognized by only the obstruction RTT. I obtained the discussion RTT details from forward details and backwards ACK at the MAC aspect and approximated the discussion place through the distinction of the argument RTT. Then, I designed a change of the display variation process, in which the cwnd value was modified according to several factors such as the V CRH and timeout. The distinction of the discussion RTT reveals the immediate sign of the discussion situation, and this process is timelier and more precise.

VI. References

- 1. "Cost-Effective Resource Allocation of Overlay Routing Relay Nodes", by Rami Cohen and Danny Raz,*in* IEEE/ACM TRANSACTIONS ON NETWORKING, VOL. 22, NO. 2, APRIL 2014.
- 2. "TCP Congestion Window Adaptation Through Contention Detection in Ad Hoc Networks", by Xin Ming Zhang, Na Na Li, Sung and Dan Keun in IEEE TRANSACTIONS ON **VEHICULAR** TECHNOLOGY, VOL. 59. NO. 9. NOVEMBER 2010.
- "The "global-ISP" paradigm," by R. Cohen and A. Shochot,in *Comput. Netw.*, vol. 51, no. 8, pp. 1908–1921, 2007.
- 4. "On the placement of infrastructure overlay nodes," by S. Roy, H. Pucha, Z. Zhang, Y. C. Hu, and L. Qiu, in *IEEE/ACM Trans. Netw.*, vol. 17, no. 4, pp. 1298–1311, Aug. 2009.
- "The Internet dark matter—On the missing links in the as connectivity map," by R. Cohen and D. Raz, in 2006.
- 6. "Improve TCP performance with link-aware warning method in mobile ad hoc networks," by W. B. Zhu, X. M. Zhang, and N. N. Li, in *Proc. IEEE WICOM*, 2008, pp. 1–4.
- "The impact of multihop wireless channel on TCP throughput and loss," by Z. Fu, H. Luo, P. Zerfos, S. Lu, L. Zhang, and M. Gerla in *Proc. IEEE INFOCOM*, 2003, pp. 1744–1753.
- 8. "PACED TCP: A dynamic bandwidth probe TCP with pacing in ad hoc networks," by C.Y. Luo, N. Komuro, K. Takahashi, and T.

Tsuboi, in *Proc. IEEE Pers., Indoor, Mobile Radio Commun.*, 2007, pp. 1–5.

- "TCP with adaptive pacing for multihop wireless networks," by S. M. Elrakabawy, A. Klemm, and C. Lindemann, in *Proc. 6th ACM Int. Symp. Mobile Ad Hoc Netw. Comput.*, 2005, pp. 288–299.
- "Opportunistic link scheduling for multihop wireless networks," by M. Shen and D. M. Zhao, in *IEEE Trans. Wireless Commun.*, vol. 8, no. 1, pp. 234–244, Jan. 2009.
- [11] "Use of congestionaware routing to spatially separate TCP connections in wireless ad hoc networks," by Z. Ye, S. V. Krishnamurthy, and S. K. Tripathi, in *Proc. 1st IEEE Int. Conf.Mobile Ad Hoc Sensor Syst.*, 2004, pp. 389–397.
- "Alleviating intraflow and interflow contentions for reliable service in mobile ad hoc networks," by H. Zhai, X. Chen, and Y. Fang, in *Proc. IEEE Mil. Commun. Conf.*, 2004, pp. 1640–1646.
- "Understanding congestion control in multihop wireless mesh networks," by] S. Rangwala, A. Jindal, K. Y. Jang, K. Psounis, and R. Govindan in *Proc. 14th ACM Int. Conf. Mobile Comput. Netw.*, 2008, pp. 291– 302.
- 14. Y. Shavitt and E. Shir, "DIMES: Let the internet measure itself," *Comput. Commun. Rev.*, vol. 35, no. 5, pp. 71–74, Oct. 2005.
- 15. R. Cohen and D. Raz, "The Internet dark matter—on the missing links in the as connectivity map," 2006.
- 16. S. Roy, H. Pucha, Z. Zhang, Y. C. Hu, and L. Qiu, "On the placement of infrastructure overlay nodes," *IEEE/ACM Trans. Netw.*, vol. 17, no.4, pp. 1298–1311, Aug. 2009.
- 17. M. Cha, S. Moon, C.-D. Park, and A. Shaikh, "Placing relay nodes for intradomain path diversity," in *Proc. IEEE INFOCOM*, Apr. 2006, pp.1–12.
- 18. H. Pucha and Y. C. Hu, "Overlay TCP: Multi-hop overlay transport for high

throughput transfers in the Internet," Purdue University, Ist Lafayette, IN, USA, Tech. Rep., 2005.

- R. Cohen and A. Shochot, "The "global-ISP" paradigm," *Comput. Netw.*, vol. 51, no. 8, pp. 1908–1921, 2007.
- 20. Y. Shavitt and E. Shir, "DIMES: Let the internet measure itself," *Comput. Commun. Rev.*, vol. 35, no. 5, pp. 71–74, Oct. 2005.
- 21. S. Roy, H. Pucha, Z. Zhang, Y. C. Hu, and L. Qiu, "On the placementof infrastructure overlay nodes," *IEEE/ACM Trans. Netw.*, vol. 17, no. 4, pp. 1298–1311, Aug. 2009.