Behavior Analysis of OSPF and ISIS Routing Protocol with Service Provider Network

Vikasdeep Kaur¹, Jaspreet Kaur², Harpreet Kaur³

 ¹CSE, PTU/ Bahra Group of Institutes, Patiala, Punjab, India <u>vickygosal_11@ymail.com</u>
²CSE, PTU/Bahra Group of Institutes, Patiala, Punjab, India <u>jaspreetkaur.rb@gmail.com</u>
³CSE, PTU/Bahra Group of Institute, Patiala, Punjab, India <u>preet.harry11@gmail.com</u>

1. Introduction

1.1 Open Shortest Path First (OSPF):

OSPF is a form of link state routing protocol developed via IETF. It works for both with IPv4 and IPv6. IPv4 is utilized by OSPFv2 and IPv6 is used by OSPFv3.

1.1.1 OSPF Areas: In OSPF, network is divided into areas. OSPF behaves in hierarchical nature. Cisco recommends that there are not to more than 50 routers in a single area. Area zero has to behave as transit area is one of the most important requirements, whenever a non-backbone area needs to connect with other non-backbone area. Area 1 and area 2 will not be able to share routes with each other, If we join area 1 and area 2 at once without having area zero in between them.

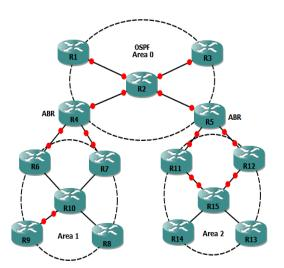
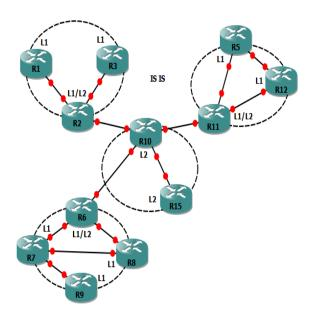


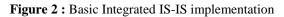
Figure 1: Basic OSPF Implementation

1.2 Intermediate-System-to-Intermediate-System(IS-IS)

IS-IS is a type of link state routing protocol which uses identical set of rules as OSPF. It is created by means of ISO

and uses via default CLNP addressing. IS-IS Protocol is an intra-domain Open system Interconnection (OSI) dynamic routing protocol precise in international organisation for Standardization (ISO) 10589. In IS-IS, routers may additionally have adjacencies with other routers on point-to-point links. IS-IS makes use of specific addressing format and OSPF makes use of one-of-a-kind addressing layout. It uses ISO NSAP Addressing format, the maximum size is 20 bytes and 8 bytes of minimal size. It makes use of two "levels" of adjacency - level 2(L2) and level 1(L1).





1.3 Exterior Gateway Protocols

BGPv4 is the only routing protocol use nowadays that became supposed as an Exterior Gateway Protocol (EGP) as an alternate of as an interior Gateway Protocol (IGP). BGP makes use of BGP path attributes (PA) for several functions. During a network, PAs describe facts about a route. Some BGP PAs give an explanation for records that can be helpful in pick the excellent BGP path. Via the use of the satisfactory route set of rules, BGP also use a few any other PAs for different motive further select the fine path.

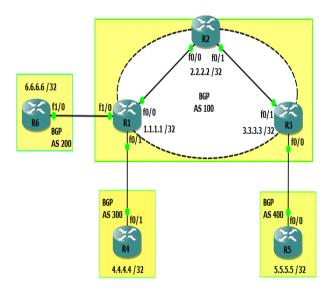


Figure 3 : Exterior gateway protocol

1.4 Multiprotocol label switching (MPLS)

The essential technology that makes use of the labels to forward the packets is Multiprotocol Label switch (MPLS). Labels square measure connected to the packets. In service provider environments MPLS plays very essential role. Within the MPLS Label Distribution protocols are used for distribution of labels and update the labels from one router to some other router.

1.5Enhanced Interior Gateway Routing Protocol (EIGRP)

More suitable interior Gateway Routing Protocol (EIGRP) is a complicated distance-vector routing protocol that is used on a computer community for automating routing decisions and configuration. The protocol modified into designed with the aid of Cisco systems as a proprietary protocol, to be had handiest on Cisco routers. Partial capability of EIGRP changed into converted to an open standard.

2. LITERATURE REVIEWS

Amanpreet Kaur, Dinesh Kumar [1] has represented OSPF and ISIS, utilize the similar algorithm to decide the finest (best) path. With default parameters ISIS behaves much better, and in 3 seconds it converges the network while OSPF takes around five seconds. When SPF timers are reduced to milliseconds then the convergence time also reduced to sub-second for both protocols. For security analysis, neighbor authentication passwords for secure allocation of IP packets between both the routing protocols have used.

C. Hopps [2] it describes a technique for exchanging IPv6 routing information with the IS-IS routing protocol. To allot the essential IPv6 information during a routing domain this technique utilizes two new TLVs: reachability TLV and an interface address TLV.

D. Oran [3]has shown statistics change among structures IS to IS Intra-area routing change over protocol to be used together with the Protocol for provided that the Connectionless- mode community service technologies.

J. Moy [5] represents implementation internally to a single Autonomous System. In Autonomous System's topology each OSPF router possesses an equal database. By construct a SP tree we can determine (calculate) a routing table from this database.

J. Moy, et al. [6] has presented an improvement to the OSPF routing protocol and even as its OPSF software is re-executed OSPF router can continue on the forwarding path.

JP. Vasseur, etal.[7] it describes the setup of a full network of Multi-Protocol Label Switching (MPLS) traffic Engineering (TE) Label Switched Paths (LSP) along with a fixed of Label switch Routers (LSR) is a regular place use state of interaction of MPLS traffic Engineering both for bandwidth optimization, bandwidth ensures or fast rerouting with MPLS rapid Reroute.

K. Ishiguro, etal. [8] it describes extensions to OSPFv3 to retain intra-area traffic Engineering (TE). It extends OSPFv2 TE to address IPv6 networks. A new TLV and a number of new sub-TLVs are described to maintain IPv6 networks.

M. Chen, etal. [9] it describes extensions to the OSPF version 2 and 3 protocols to maintain Multiprotocol Label Switching (MPLS) and Generalized MPLS (GMPLS) Traffic Engineering (TE) for multiple Autonomous Systems (ASes).

M. Shand, L. Ginsberg[10] it describes a method for a restarting router to signal to its neighbors that it is restarting, allowing them to restore their adjacencies without cycling during the down state, whereas still appropriately initiating database synchronization.

P. Murphy [11] has presented a non-compulsory kind of Open Shortest path First (OSPF) location this is reffered to as "not-so-stubby" area (or NSSA). NSSAs are connected to the accessible OPSF stub place configuration selection however has the extra capacity of importing AS external routes in an inadequate fashion.

P. Pillay-Esnault, A. Lindem [12] it describes the OSPFv3 graceful restart. The OSPFv3 graceful restart is identical to that of OSPFv2. These differences include the format of the grace Link State Advertisements (LSAs) and other considerations.

R. Callon [13] has provided an integrated routing protocol, on the basis of OSI Intra-domain IS-IS Routing Protocol,

which may be utilized as an IGP to keep TCP/IP in addition to OSI. This allows a single routing protocol to be used to assist pure IP environments, pure OSI environments, and dual environments.

R. Coltun, et al. [14] has presented the modifications to OSPF to help version 6 of the internet Protocol (IPv6). The basic mechanisms of OSPF (flooding, targeted Router (DR) election, area aid, SPF calculations, and so forth.

T. Li, H. Smit [15] has offered extensions to the Intermediate device to report Intermediate machine (IS-IS) protocol to keep up traffic Engineering (TE). This extends the IS-IS protocol with the aid of specifying latest information that an Intermediate gadget (router) can set in link state Protoco⁵ data units (LSP).

3. OBJECTIVES

OSPF and ISIS, both are the protocols in the link state routing category and the most used routing protocols for the internal routing purpose in the service provider networks. Check the performance related terms, speed, security, scalability, Quality of service (QoS), and their role in traffic engineering and various case studies will be done:

- To determine the performance of IS-IS and OSPF routing protocols into the service provider network.
- To determine the scalability of IS-IS and OSPF routing protocols into the service provider network.
- To determine the security of IS-IS and OSPF routing protocols into the service provider network.
- To determine which the best Link State routing protocol is, when it comes to work in ISPs MPLS backbone according to their network design.

4. METHODOLOGY

- To revise (observe) a spread of Layer 2 MPLS preferred document that are used with varied companies on the same time as developing their devices and network working machine.
- Imposing OSPF, IS-IS protocols and MPLS technologies in simulation surroundings and draw conclusions based on an expansion of parameters.
- Implementation of all of the parameters of OSPF, IS-IS protocols and MPLS on real Cisco devices and an end may be drawn from the output.

A deep packet assessment will be made via evaluating the phrases of OSPF, IS-IS protocols and MPLS the usage of Wireshark visitors Analyzer.

For monitoring functions, simple network management Protocol (SNMP) might be used among network monitoring device and Routers/Switches.

A tracking tool like Paessler Router traffic Grapher (PRTG) can be used to draw output graphs in order to help us comparing exceptional outputs.

5. FUTURE SCOPE

OSPF and ISIS are the most used interior gateway routing protocols (IGP) in the service provider networks. OSPFv3 has many more advantages over OSPFv2, while ISIS is unchanged from last several years, but one thing which is making a revolutionary shift in the network routing industry is software defined networks or SDN, in which everything is managed from a controller and all the routers need not to run control plane and focuses totally towards the data plane. How OSPF or ISIS works while integrated with SDN is the big focus in the future as we are moving towards a hybrid routing industry with SDN and tradition routing.

ACKNOWLEDGEMENT

This paper has been made possible through the constant encouragement and help from my parents and guide. I would like to thank my guide Er. Jaspreet Kaur asstt. Professor of CSE deptt. And Er. Harpreet Kaur HOD and AP of CSE deptt. for their generous guidance, help and useful suggestions.

REFERENCES

[1]Amanpreet Kaur, Dinesh Kumar,"Comparative Analysis of Link State Routing Protocols OPSF and IS-IS", IJCST, vol-3, issue-4, july-aug 2015.

[2]C. Hopps, "Routing IPv6 with IS-IS of Cisco Systems", IETF, RFC 5308, oct2008.

[3]D. Oran, "OSI IS-IS Intra-domain Routing Protocol of Digital Equipment Corporation", IETF, RFC 1142, feb 1990.

[4]J. Harrison , J. Berger, M. Barlett," IPv6 Traffic Engineering in IS-IS", IETF, RFC 6119, feb2011.

[5]J. Moy, "OSPF Version 2",Internet Engineering Task Force(IETF), RFC 2328, 1998.

[6]J. Moy, P. Pillay-Esnault, A. Lindem, "Graceful OSPF Restart", IETF, RFC 3623, nov2003.

[7]JP. Vasseur, Ed., S. Previdi, P. Psenak, JL. Leroux, Ed., S. Yasukawa, P. Mabbey, "Routing Extensions for Discovery of Multiprotocol (MPLS) Label Switch Router (LSR) Traffic Engineering (TE) Mesh Membership", IETF, RFC 4972, july2007.

[8]K. Ishiguro, V. Manral, A. Davey, A. Lindem, Ed., "Traffic Engineering Extensions to OSPF Version 3", IETF, RFC 5329, sept2008.

[9]M. Chen, R. Zhang, X. Duan, "OSPF Extensions in Support of Inter-Autonomous System (AS) MPLS and GMPLS Traffic Engineering", IETF, RFC 5392, jan2009. [10]M. Shand, L. Ginsberg, "Restart Signaling for IS-IS", IETF, RFC 5306, oct2008.

[11]P. Murphy,"The OSPF Not-So-Stubby Area (NSSA) Option", IETF, RFC 3101, 2003.

[12]P. Pillay-Esnault, A. Lindem, "OSPFv3 Graceful Restart", IETF, RFC 5187, july2008.

[13]R. Callon, "Use of OSI IS-IS for Routing in TCP/IP and Dual Environments", IETF, RFC 1195, dec1990.

[14]R. Coltun, D. Ferguson, J. Moy, A. Lindem, Ed., "OSPF for IPv6", IETF, RFC 5340, july2008.

[15]T. Li, H. Smit, "IS-IS Extensions for Traffic Engineering", IETF, RFC-5305, October 2008.