# Performance Evaluation of Secure tunnel technique using IPv6 Transition over IPv4 Channel

<sup>[1]</sup>Kamna Chauhan, <sup>[2]</sup> Pooja Jain

<sup>1</sup>PG Scholar,Department of Computer Science & Engineering Shri Vaishnav Institute of Technology And Science,Indore (M.P.), India kchauhan2511@gmail.com

<sup>2</sup>Asst.Prof.Department of Computer Science & Engineering Shri Vaishnav Institute of Technology And Science,Indore (M.P.), India poojacs35@gmail.com

*Abstract:* Sharing of data and assets among distinctive gadgets oblige organizing. As systems are growing step by step, Web Protocols are increasing more fame. Distinctive move systems have been set up but then a great deal of exploration is to be completed. The cutting edge Internet Protocol, at first known as IP Next Generation (Ipng), and afterward later as IPv6, has been created to supplant the present Internet Protocol (too known as IPv4). To empower the incorporation of IPv6 into current systems, a few move components have been proposed by the IPng Transition Working Bunch. This work looks at and observationally assesses two move components, to be specific 6-more than 4, and IPv6 in IPv4 burrowing, as they identify with the execution of IPv6.[1] We investigate the effect of these methodologies on end-to-end client application execution utilizing measurements, for example, throughput, inactivity, host CPU usage, TCP association time, and the quantity of TCP associations per second that a customer can set up with a remote server. All analyses were led utilizing two double stack (IPv4/IPv6) switches and two end-stations running stacked with a double IPv4/IPv6 stack.[2]

*Index Terms*: IPV4, IPv6, 6-over-4, Tunneling, Internet protocol (IP), Ipng.

## I. INTRODUCTION

One of the greatest difficulties in the arrangement of IPv6 is the way to move IPv4-based frameworks to those supporting IPv6. It is unfeasible what's more, excessive to supplant existing IPv4-based systems administration frameworks with IPv6. To guarantee a smooth and effective coordination of IPv6 into existing systems. When all is said in done, these move components epitomize IPv6 parcels into IPv4 bundles and transport them over an IPv4 system foundation. We hope to depend on these move methodologies as the Internet shifts from the customary IPv4 to an IPv6-based Internet while holding both IPv4 and IPv6 all through the move stage. The fundamental objective of this work is to observationally assess two move systems, to be specific 6-more than 4 [3] and IPv6 in IPv4 burrowing, and evaluate the effect of these approaches on end-to-end application execution. We assess the execution effect of these components in a true setting,

which incorporates hosts and switches supporting double IPv4/IPv6 stacks. [4] The 6-more than 4 component performs the exemplification of IPV6 into IPV4 bundles at the host, and we will allude to it as host-to-host epitome from this time forward. The IPv6 in IPv4 burrowing performs the epitome at the switches, and we will allude to it as switch to-switch burrowing all through the paper.

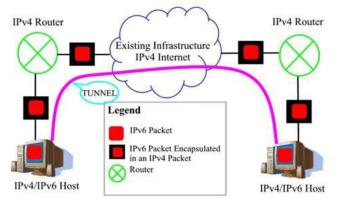


Fig-1 Host To Host Tunneling

It spreads foundation data about the crucial contrasts in the middle of IPv4 and IPv6 and some related works. It additionally displays a brief diagram of the different move instruments, including a huge survey of switch to-switch burrowing and host-to-host exemplification. Depicts the proving ground setups utilized and our estimation methods talks about our test results.

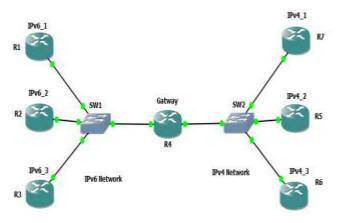


Fig-2 IPv6 over IPV4 execution

# **II** LITERATURE SURVEY

It is essential to call attention to that our work was driven by the way that there is no experimental execution experimentation to assess any of the move instruments that as of now exist to help with the sending systems. This work amplifies our past work where we thought about the IPv4 convention what's more, the IPv6 convention under different working frameworks what's more, tested arrangements. A large portion of the business wide switches actualize their usefulness in equipment and are along these lines we accept that equipment based switches are more productive than a programming based switch usage.

[5] Abnormal state acquaintances with IPv6 security are given by More point by point dialogs on IPv6 security incorporate and additionally books, for example, Another exceptionally nitty gritty prologue to IPv6 security in gives a correlation of IPv4 with IPv6 security and dangers.

[6] Those RFCs additionally cover imperative examination in the field of IPv6, including exploratory techniques and conventions. The RFCs were additionally utilized as a beginning stage of our work, reached out to a huge degree amid the writing survey. To the best of our insight, no assessment of security rules for the arrangement of IPv6 has been directed before that was taking into account pertinent RFCs distributed by the IETF. Concerning other general writing, Silvia Hagen gives an exhaustive diagram of the IPv6 in her

[7] IPv6 has existed for very nearly two decades and a considerable measure of specialized exploration has been directed here. Be that as it may, in the range of overseeing and supporting the protected presentation of IPv6 into existing systems, writing is rare. As of now, we are not mindful of a profound and efficient correlation of the vital rules that bolster experts amid this procedure. Concerning general writing, most pertinent data on IPv6 can be found in the RFCs distributed by IETF, see the rundown in Appendix A, which is upgrading and augmenting a more established rundown distributed by NIST.

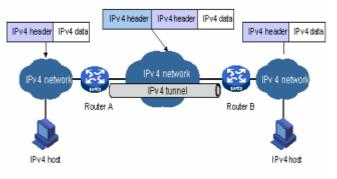
[8]. In correlation to this paper, the quantity of respondents in our paper is bigger and the outcome more itemized. Concerning security, our present paper does not go for giving a brief study of IPv6 security issues and points of interest of late adventures. Such a work would be a critical supplement to our article. Rather, we concentrate on the administration parts of secure IPv6 arrangement and the inquiry to what degree the pertinent RFCs are reflected in the two most noticeable rules for specialists.

## III. PROBLEM STATEMENT & PROPOSED

#### SOLUTION

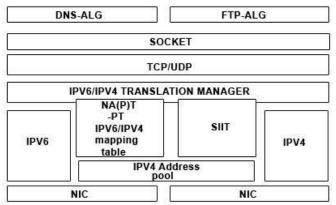
IPv4 organizing hub can make an assault on IPv6 node(network):The attackers(hackers) in IPv4 systems can make an assault on the IPv6 hubs through the 6to4 router(tunnel) end point by sending a satirize epitomized messages(Packets).Therefore here in this circumstance it is extremely hard to follow back.IPv6 organizing hub can make an assault on IPv6 system (hub): In this sort the programmer in IPv6 systems can make an assault on the IPv6 system through 6-to4 transfer end point and 6-to4 switch by sending caricature exemplified bundles. For this situation likewise its extremely hard to follow back.[9]

Potential consider DoS assault Destination Host: The programmers in the IPv4 systems can make a reflect–DoS assault to an ordinary IPv6 system (hub) through the 6-to-4 switch (passage) end point by sending the exemplified parcels with the mock IPv6 source address as the particular node



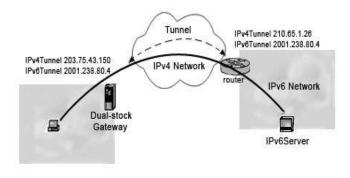
**Fig-3 Tunnelling Mechanism** 

Every single burrowing instrument oblige that the endpoints of the passage run both IPv4 and IPv6 conventions. That is, they must keep running in a double stack mode. Along these lines, the hub which run both IPv4 and IPv6 conventions at the same time can interoperate straightforwardly with both IPv4 and IPv6 end frameworks and switches. Figure 8 demonstrates an arranged passage tested. The arranged passage instrument relies on upon the manual design at both end-focuses: one at the customer site and the other at the remote passage supplier. When a passage has been built up, the administration supplier will publicize the pertinent directing data to the customer's system. Thus, the end hub can bolster a local IPv6 convention stack while the edge switch creates the passage and handles the epitome and decapsulation of IPv6 bundles over the current IPv4 framework. presents the interfaces of the double stack passage.



**Fig-4 Dual Stack Tunnelling Representation** 

The two frameworks will work as Domain Name System (DNS) server. The frameworks running Windows XP Professional with administration pack 2 are utilized as customers. The two frameworks which are running server working frameworks will perform the majority of the exercises. The parts given to the two servers are Test Server, Router Server and IDS server. Subnet 1 uses the private IP subnet prefix and worldwide subnet prefix The customers joined with the two servers through center points or switches. All PCs on each subnet are associated with a different normal center point or Layer 2 switch. The two servers which additionally fill in as switches are named as ROUTER1 and ROUTER2. They have two system connectors introduced. For the IPv4 arrangement, every PC is physically designed with the proper IP address, subnet veil, default portal, and DNS server IP address. For the IPv6 design, join residential areas utilized at first



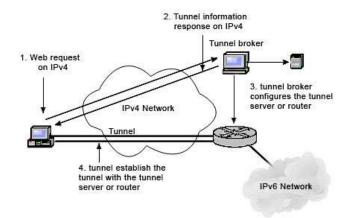
**Fig-5** Configured tunnel

#### **IV.RESULT & PERFORMANCE ANALYSES**

In assessing the execution of the burrowing based components, the normal transmission idleness was measured first. Commonly, the normal transmission idleness is the time taken for a parcel to be transmitted over a system association from sender to recipient. Tests were performed utilizing the ping6 system keep running on a dependable ICMPv6 Internet layer. The ping6 utility works like its IPv4 partner does. It sends ICMPv6 parcels to the order contention indicated system hub and checks the answered message.



Fig-6 Routing table to 6 to 4 gateway



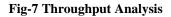
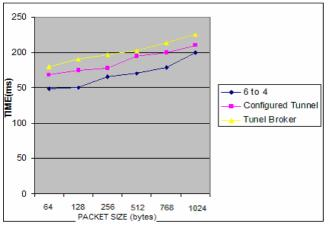




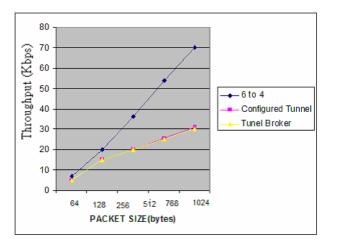
Fig-8 IPV6 packet execution

CPU execution and utilization normally refers to the percentage of CPU time taken by a running process. CPU utilization at the sending node (edge router) was measured using performance monitoring tool.



**Fig-9 Latency Analysis** 

The 6to4 system makes the best CPU usage on the grounds that the system hub needed to do a great deal more work for each parcel sent and got, than under the other two components. A higher CPU usage of a procedure relates to a higher burden on the framework; henceforth, 6to4 instrument was the \most proficient.



**Fig-10 Throughtput Analysis** 

#### **IV.** CONCLUSION

This work inspected and assessed the execution of 6to4 passage, designed passage and passage dealer systems in a genuine system. Tests were performed utilizing a ping6 system keep running on solid IPv6 parcels for association with a remote IPv6 system, Diverse components have distinctive favourable circumstances and inconveniences and may be suitable for diverse move situations. The primary consequences of this work are introduced underneath.[10]

• The 4to6-passage system will be the arrangement of first decision. Address portion is basic furthermore, stand out passage endpoint must to be designed. The 6to4 component frames dynamic stateless passages over the IPv4 base.

• The designed passage component is utilized to join IPv6 hubs in the IPv4 Ocean. The passage endpoints must be physically arranged in the steering table section. The designed passage component has more practical on the grounds that the utilization of this system is all the more entirely controlled to give more prominent system QoS, multicast and anycast.

• The Tunnel agent system goes about as a virtual IPv6 ISP by giving integration among individual destinations by means of IPv6 over IPv4 burrow. The passage dealer system relies on upon a double stack hub at the customer's end to be associated with the passage intermediary's offices. These administrations are regularly gave by means of Web-based applications that designate IPv6 address prefixes and return the fitting passage design.

#### V.ACKNOWLEDGEMENT

The work is evaluated and drafted with the help of some of authorities of the SVITS, Indore which leads me to the great outcomes. Without them it would not be possible for me to overcome the problems and issues faced. Thus, the authors thank the anonymous reviewers for their valuable comments, which strengthened the paper. They also like to give thanks **to** Dr. Anand Rajavat and Asst. Prof. Pooja Jain who had guided me throughout this research and being held

always for discussion regarding the approach adapted for this paper.

## **VI. REFERENCES**

- Dr.Manjaiah.D.H.Hanumanthappa.J. 2009,Economical and Technicalcosts for the Transition of IPv4–to- IPv6 Mechanisms[ETCTIPv4 to ETCTIPv6], In Proceedings of NCWNT-09, 2009,Nitte -574110, Karnataka,INDA-12-17.
- [2] Chunling Wei "Research on Campus Network IPV6 Transition Technology". 978-0-7695-4480-9/11 \$26.00
  © 2011 IEEE DOI 10.1109/ISIE.2011.138
- [3] Jiang Xie and Aarthi Balan "Case Study of Mobility Support for IPv4/IPv6 Transition Mechanisms over IPv6 Backbone networks"
- Thanh-Nghi Do "A Novel Speed-up SVM Algorithm for massive classification tasks" 978-1-4244-3279-8/08/\$25.00© 2008 IEEE 215-220
- [5] Debajyoti Mukhopadhayay, Byung-Jun-Oh, Sang-Heon Shim, Young-Chon Kim, "A Study on recent Approaches inHandling DDoS Attacks" Cornell University, The computing Research Repository 1012.2979, Dec 2010
- [6] Sheng Liu, Na Jiang "SVM Parameters optimization Algorithm and its Application" 978-1-4244-2632-4/08/\$25.00 IEEE 509-513
- [7]. S.Deering and R.Hinden, "Internet Protocol Version 6(IPv6)Specification", RFC 2460, December 1998.
- [8]. Silvia Hagen. 2002.IPv6 essential. New York: O'Reilly.
- [9]. Joseph Davies. 2003.Understanding IPv6.Washington: Microsoft Press.
- [10]. Dr.Manjaiah.D.H. Hanumanthappa.J.2009 An Overview of Study onSmooth Porting process scenario during IPv6 Transition (TIPv6),inProceedings of IEEE IACC-09, 2009, Patiala, Punjab,INDIA-6-7,March-2009-2217-2222.